2020

Valuation Software and Data Resources





Are You Concerned About...

- Producing bettervaluations and damagescalculations in less time?
- Increasing productivity and consistency?
- Increasing analysis and report quality?

Enhance Productivity, Consistency and Quality

- Business Valuation Data and Software
- Economic Damages Calculation Software
- CoreValue® The #1 Business Consulting Software System
- Duff & Phelps Cost of Capital Navigator
- ValuSource Market Comps (formerly IBA Market Data)
- ValuSource M&A Comps



FIVE Valuation Applications, One Low Annual or Monthly Price

ValuationSoftware Subscription

#1 Best-Selling Business Valuation Software

The ValuSource Valuation Software Suite gives you access to ALL of our valuation software products for ALL versions of Microsoft Office (2010–2020 and Office 365), includes ALL software updates, PLUS technical support. Both single and multi-user licenses are available.

Software Subscription Includes



Professional business valuator readers voted ValuSource Pro, BVM Pro and Express Business Valuation Voted #1 Valuation Software

1 VALUSOURCE PRO


Business valuation software will streamline your valuation practice and allow you to produce better valuations (analysis and reports) in less time. ValuSource Pro (used by both NACVA and ISBA to train professional valuators), with over 90% market share, has been used by thousands of CPAs, valuators and financial professionals for over three decades.

2 VALUSOURCE PRO INTERNATIONAL

Do you ever need to value companies outside of the United States? ValuSource Pro International is built around International Financial Reporting Standards (IFRS) instead of GAAP so you can provide comprehensive valuation analysis and reports based on IFRS.

BUSINESS VALUATION MANAGER™ PRO (FOR NACVA)

Business Valuation Manager Pro is a custom version of ValuSource Pro written for NACVA. BVM Pro contains two NACVA changes from ValuSource Pro including the addition of NACVA's Risk Rate Component Model and benefit stream statistical analysis.



4 EXPRESS BUSINESS VALUATION

Express Business Valuation is the "light" version of ValuSource Pro. The main differences are, it has a summary chart of accounts, no detailed DCF Method and has fewer assumptions and options.

BUSINESS VALUATION REPORT WRITER

The Business Valuation Report Writer is a report module for ValuSource Pro, BVM Pro and Express Business Valuation that saves you up to 50% of the time it takes to prepare and review written business valuation reports. It comes with SSVS, USPAP, and 59-60 reports.

PLUS

TECHNICAL SUPPORT

With the Software Subscription you get full technical support, including: support for technical issues like installation, program operation, database integration, as well as access to our team of certified valuators to help you use the software to complete specific valuation engagements. It is like having a staff of valuation software experts on your team.

COMPLETE DATABASE INTEGRATION

BVDataWorld integrates directly into all the valuation software in the SUITE.

The subscription supports Office 2010, 2013, 2016, 2020 and Office 365, and you will always have access to the latest, mostcompatible and optimized versions!

ValuationSoftware Subscription PRICING

ValuSource Software is only available as part of the Valuation Software Subscription.

Single-User995 / year or \$90 per month

ValuSource Pro

ValuSource Pro International

Business Valuation Manager Pro (for NACVA)

Express Business Valuation 🗸

Report Writer

(works with all valuation products)

Visit website for more info and multi-user pricing.



Call (800) 825-8763

sales@valusource.com/www.valusource.com/2020

See videos, sample reports, and get a FREE demo.

"As a Valuation Pro, I produce BETTER analysis and reports in much LESS time!"

- Darrell Dorrell, CPA, MBA, ASA, CVA, CMA, ABV, CFF Professional business valuator with over 20 years of experience.

ValuSource Pro



THE #1 BEST-SELLING Business Valuation Software

ow do you complete professional valuations FASTER, more consistently, following BEST practices (whether experienced or new), with great reports, all at a price that saves MUCH more than it costs?

ValuSource Pro (used by both NACVA and ISBA to train professional valuators), with over 90% market share, has been used by thousands of CPAs, valuators and financial professionals for decades.



FOLLOW BEST VALUATION PRACTICES

Smart Navigator guides you through the valuation best practice process and workflow with step-by-step sequential menus—ensuring you cover all the steps, whether novice or expert.

Built around Excel and Word

2 BEST DATABASE INTEGRATION

One-click integration that automatically populates your

schedule and narrative from 12 major databases. Plus, includes pre-built analyzers with graphics, scatter charts, filters, calculators, trends and other analytics—saving you dozens of hours.

MOST COMPREHENSIVE VALUATION SCHEDULES AND METHODOLOGIES

Includes 18 valuation methodologies and over 300 schedules to leverage industry best practices, then modify as needed.



HUNDREDS OF PAGES OF SMART AND FLEXIBLE CONTENT

The software framework, built on top of editable Excel worksheets, has built-in intelligence and transforms based on your assumptions. This saves beginners from making critical mistakes, while allowing experts to use as-is, or incorporate their existing spreadsheets, and finish about 50% faster.

- → **Smartsheet Logic.** Automatically determines which rows and columns should be displayed.
- → **Smart Printing.** Makes it easy to print large spreadsheets.
- → Smart Financial Statements. Allows you to edit and perform financial statement analyses and the program will update every associated schedule.
- → **Smart Charting.** Automatically creates the correct number of columns based on the number of years of financial statements.

5 INTELLIGENT AND AUTOMATIC STANDARDS-BASED WRITTEN REPORTS

The optional report writer, built on top of Word, includes *Content Intelligence* to help automate the conditional narrative, hotlinks to automate changes, and hundreds of pages of standards-based report templates (including 59-60, SSVS, and USPAP) that evaluate over 400 variables within the analysis.

"This is the same software I received during my NACVA certification course. Great Stuff!"

ValuationSoftware Subscription PRICING

ValuSource Software is only available as part of the Valuation Software Subscription.

Single-User9995 / year or \$90 per month

ValuSource Pro

ValuSource Pro International

Business Valuation Manager Pro (for NACVA)

Express Business Valuation 🗸

Report Writer

(works with all valuation products)

Visit website for more info and multi-user pricing.





ValuSource Market Comps

Valuation of privately held businesses.

Valuation Valuation of transaction data for small to medium businesses. It is an invaluable resource for the market approach to valuation of privately held businesses.

FIVE reasons to consider ValuSourceMarket Comps

OLDEST AND LARGEST COLLECTION OF TRANSACTION DATA

With over 40,000 comparable transactions spanning 30 years, the data is an indispensable resource for the market approach to valuation—much bigger than similar competing databases like BIZCOMPS® (12,000+) or Pratt's Stats (27,000+)—at a much lower price!

2 INTEGRATES WITH EXCEL AND VALUSOURCE VALUATION APPLICATIONS

The ValuSource Market Comps
Database downloads directly into
Excel as well as into the ValuSource
valuation applications, including:
ValuSource Pro, BVM Pro and
Express Business Valuation.

SMART SEARCHING

Newly added flexibility means you can search on SIC code, description, sale date (defaults to 10 years but optionally up to 30), location, sales, discretionary earnings, price, price to sales and price to discretionary earnings.

4 ANALYZER TOOLS

In addition to exporting data directly into Excel, you also receive two powerful Excel-based analyzers:

- → Comparable Analyzer. Uses regression lines (ordinary least squares), histograms, statistics and scatter charts to describe the population.
- → **DMDM Analyzer.** Uses the direct market data method to rank your subject company against the industry range provided by the comparable transactions.

Combined, these tools help you make sense of the comparable data so you can make better decisions about how to apply the data in a valuation as well as how to defend those decisions.

Comps

5 CURRENT DATA

The ValuSource Market Comps Database is updated quarterly so you always have the most up-todate information available.

ValuSource Market Comps PRICING

Single-User	.\$640
Multi-User\$	1,025

See page 11 for bundles that include this database!





ValuSource M&A Comps

| aluSource M&A Comps (replaces DoneDeals®) provides over 10,000 comparable sales transactions for private mid-market companies over the prior 10 years. Data is collected from public SEC filings when public companies acquire a private company.

reasons to consider Vaulsource M&A Comps

REALTIME

Powered by Tagnifi, ValuSource M&A Comps data is continuously updated. With hundreds of quality control checks to make sure the data is accurate and complete; means you always have access to the latest and most accurate data.

COMPREHENSIVE CORPORATE TRANSACTION DATA

With the ValuSource M&A Comps database, you receive hard-toobtain corporate transaction details for private mid-market companies. Includes multiples on the sales of mid-size companies, so your valuations are based on real data.

INTEGRATES WITH EXCEL AND VALUSOURCE **VALUATION APPLICATIONS**

ValuSource M&A Comps downloads directly into Excel as well as into the ValuSource valuation applications, including: ValuSource Pro, BVM Pro and Express Business Valuation.

CUSTOM SEARCH OPTION

Perform custom searches for data by any field. Easily distinguish between Stock and Asset Transactions or select data by SIC or description.

EASILY ANALYZE AND CHART DATA

Statistical analysis (high, low, mean, median, standard deviation) of selected transactions, including: Revenue, Enterprise Value, Equity Value, EBITDA, EBIT, Net Income and Book Value.

Charts of Enterprise Value to Annualized Revenue, Enterprise Value to EBITDA, Enterprise Value to EBIT, Equity Value to Net Income and Equity Value to Book Value.

ValuSource M&A Comps PRICING

Single-User	\$595
Multi-User	\$955

See page 11 for bundles that include this database!



NEW! Now Included in BVDataWorld Bundles at no additional cost, OR BUY standalone!

Duff & Phelps Cost of Capital Navigator:
U.S. Cost of Capital Module (Basic*)
NOW INCLUDED IN BVData World*
Silver, Gold, or Platinum subscriptions.
Titanium continues to include

the U.S Cost of Capital Module (Pro).

Duff & Phelps Cost of Capital Navigator: U.S. Cost of Capital Module

The Duff & Phelps Cost of Capital Navigator is an interactive, web-based platform that guides valuators through the steps of calculating Cost of Capital, a key component of any valuation analysis.

FOUR

reasons to consider
Duff & Phelps
Cost of Capital
Navigator: U.S.
Cost of Capital
Module

1 "SIZE" TABLES

Includes CRSP Deciles Size Study and Risk Premium Report size premia tables that are viewable within the Navigator.

2 ESTIMATE WACC

Develop into weighted average cost of capital (WACC) estimates.

3 ENHANCED OUTPUTS

Export more robust and comprehensive documentation of the user's cost of capital assumptions, sources, analysis and results as PDF or in Excel.

4 EXCEL ADD-IN

This powerful new tool enables users to directly import cost of capital data in their own Excel spreadsheets.

DATA INCLUDED IN THE U.S. COST OF CAPITAL MODULE

SIZE PREMIA AND RISK PREMIA

- ightarrow CRSP Deciles 1-10 size premia, plus the 10th Decile split
- → Risk Premium Report Size Study size premia and "risk premia over the risk-free-rate"

- → Risk Premium Report Risk Study "risk premia over the risk-free rate"
- → High-Financial-Risk Study size premia and "risk premia over the risk-free rate"
- → Comparative Risk Study (fundamental risks of companies comprising Risk Premium Report Size Study portfolios)

2 RISK-FREE RATES

- → Spot long-term risk-free rates (from the Federal Reserve, updated daily)
- → Duff & Phelps long-term normalized risk-free rate (adjusted for impact of flights-to-quality, actions of the Federal Reserve, and inflation expectations)



U.S. EQUITY RISK PREMIA (ERPS)

- → 1926-present Historical (i.e., realized) ERP
- → 1926-present Supply-side ERP
- → Duff & Phelps Recommended ERP (reflecting current point in business cycle)

4 BETA

- →Industry-level betas (Full-Information, Vasicek-Adjusted, Sum, and High-Financial-Risk Betas)
- → Industry Risk Premia for use in the Build-up Method
- → Debt betas (for unlevering and relevering betas)

5 COMPANY LISTS

- → List of companies used to calculate Full-Information Betas and Industry Risk Premia (updated quarterly)
- → List of companies used to calculate "Pure-Play" U.S. industry statistics (updated quarterly)

Duff & Phelps Cost of Capital **Navigator: U.S Cost of Capital Module**

Dasic version
(two most recent years)
Single-User
+\$129 per Basic additional use

Pro Version

Dacie Varsian

(all years, 1999 to present)	
Single-User	\$595
+\$299 per Pro additional	user

Duff & Phelps Cost of Capital **Navigator: U.S Industry Benchmarking Module**

Provides over 300 critical data points (depending on data availability) for approximately 170 U.S. industries

Basic Version

(two most recent years, updated quarterly)
Single-User
+\$299 per Basic additional user

Pro Version

(all years 2014- present, updated quarterly)
Single-User\$995
+\$449 per Pro additional user

Duff & Phelps Cost of Capital **Navigator: International Cost of Capital Module**

Provides users with guidance and data for estimating cost of capital on a global scale

Basic Version

(two most recent years, updated quarterly)
Single-User
+\$449 per Basic additional use

Pro Version

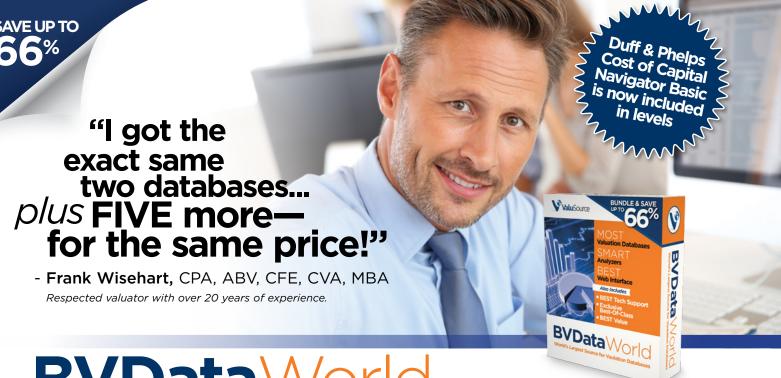
(all years 2014- present, upda	ted quarterly)
Single-User	\$1,495
+\$649 per Pro	additional user

Duff & Phelps 2020 Valuation Handbook: International Industry Cost of Capital

Provides the same type of rigorous industry-level analysis published in the U.S. centric Valutaion Handbook - U.S. Industy Cost of Capital, on a global scale

Valuation Handbook	
Single Book	. \$675





BVData World

World's Largest Source for Valuation Databases

reasons to consider **BVDataWorld**

→ Pluris DLOM Database.™ The largest database of restricted stock transactions for calculating a discount for lack of marketability.

BEST WEB INTERFACE—

Access data with smart search. Includes pre-built Excel based analyzers with graphics, scatter charts, filters, calculators, trends, and other analytics.

Express Business Valuation.

WITH ANALYTICS

Automatic one-click integration with ValuSource Pro, BVM Pro, and

BEST TECH SUPPORT

Speak to technical support or to a Certified Business Valuator who can explain how to apply the data for your specific engagement.

BEST VALUE—UP TO 66% DISCOUNT

Available á la carte or in data bundles so you get more data for the same price and ensure you have your competitor's data sources if ever challenged in litigation.

BONUS-\$845 VALUE

Purchase any á la carte database and get EconAssist™ for FREE. Includes over 1.100 archived industry and metro reports, 7,400 valuation articles, 2,200 federal and state cases, over 700 conference presentations, compensation data, over 68,000 S-1 Filings, the Expert Witness Profiler, and Around the Valuation World® monthly webcasts!

"I was spending \$500 for one database. With BVDataWorld, I spent \$745 and got the exact same database, plus FIFTEEN more! Nothing else compares!"

ValuSource provides 21 industry

DATABASES

MOST VALUATION

databases and resources—the largest selection of any valuation data supplier. Plus, all databases integrate with Excel and most with ValuSource Pro, BVM Pro and Express Business Valuation.

EXCLUSIVE BEST-OF-CLASS DATABASES

Also includes three databases that are 100% exclusive to ValuSource:

- → RMA Annual Statement Studies Valuation Edition. The industry's only comparative industry data, taken from over 275,000 actual business financial statements.
- → ValuSource Market Comps (formerly IBA Market Data). The largest (over 40,000 comps) and oldest comparables database.



Essential Valuation Data and Resources— Bundled for One Low Annual Subscription Fee

BVData Wor		BUNDLE & SAVE				
Dy Data V V OI	IU		SAVE 66%	SAVE 62 %	SAVE 52 %	SAVE 54 %
Purchase a Database à la Cart	te	ECON ASSIST	SILVER	GOLD	PLATINUM	TITANIUM
ValuSource Market Comps (Formerly IBA Market Data) (Downloads Per Year)	\$640	7,00,01	7	Unlimited	Unlimited	Unlimited
BIZCOMPS® (Downloads Per Year)	\$629		3	7	10	10
Duff & Phelps Cost of Capital Navigator: U.S. Cost of Capital Module (Basic) (Downloads Per Year)	\$295		3	7	10	Unlimited Navigator Pro
IRS Corporate Ratios	\$275			•	•	•
RMA Valuation Edition (Includes 10 Years of RMA Data)	\$995				•	•
Duff & Phelps Cost of Capital Navigator: U.S. Cost of Capital Module (Pro)	\$595					Unlimited
Pluris DLOM Database [™]	\$595					•
ValuSource M&A Comps (Replaces DoneDeals®)	\$595					•
Mergerstat Review Premiums and Discounts	\$125					•
Mergerstat Review Price to Earnings Ratios	\$125					•
Guideline Public Company Database (Downloads Per Year)			7	10	Unlimited	Unlimited
National Economic Reports (Monthly and Quarterly Reports)			•	•	•	•
Valuation Reports Library			•	•	•	•
Around The Valuation World® (AVW) (Additional Fee for CPE Credit*)		•	•	•	•	•
Archived Industry and Metro Reports (1,100+ Reports)		•	•	•	•	•
Business Valuation Articles (7,400+ Articles)		•	•	•	•	•
Federal & State Law Cases (2,200+ Cases)		•	•	•	•	•
Conference Presentations (700+ Presentations)		•	•	•	•	•
Compensation Data		•	•	•	•	•
S-1 Filings (68,000+ Filings)		•	•	•	•	•
Expert Witness Profiler		•	•	•	•	•
À La Carte Data Sources Discounts (Excludes Duff & Phelps)			5%	10%	15%	N/A
15% Off Valuation Software Subscription						•
TOTAL BUNDLE	VALUE [†]	\$845	\$1,325	\$1,966	\$3,239	\$6,108
Actual Bundle Costs [‡] Single-user	∕ Yearly [§] ▶	FREE WITH À-LA-CART DATABASE PURCHASE	\$445	\$745	\$1,545	\$2,795
Bundle Add-Ons (Additional Yearly Fee Required ^s)						
First Research Unlimited		\$1,099	\$1,099	\$1,044	\$990	\$935
Bizminer Suite		\$1,279	\$1,279	\$1,279	\$1,279	\$1,279
RCReports Premium		\$1,049	\$1,049	\$1,049	\$1,049	\$1,049
Unlimited CPE On-Demand Webinars		\$995	\$795	\$595	\$395	\$195
Surgent CPE: NASBA Qualified Self-Study Courses			\$240	\$240	\$240	\$240

- Note: Prices are subject to change.

 * To receive CPE for attending this course, which awards bonus points for NACVA's recertification, there is an additional annual cost of \$225.
- Bundle value is a composition based on established retail prices if purchased separately, what competitors charge for the data/service if we do not sell it separately, and estimates of what we would charge on data not found elsewhere if we did sell the data separately. See website for details, conditions, and upgrading to unlimited BIZCOMPS. EconAssist is free with à la Carte database purchase.
- § Monthly and Multi-user options available (excluding Bizminer and RCReports). See website for details.



(800) 825-8763 www.ValuSource.com

sales@ValuSource.com

Covers Over 1,000 Industry Segments and Used by 90% of Fortune 500

"We found the reports to be a

CLEAR, CONCISE, ONE STOP RESOURCE

for accessing pertinent industry data."

- Clayton R. Lee, II Executive Vice President, Credit Administration, Regions Bank

INTRODUCING



THE #1 SOURCE for Industry Profiles

You often need to know your client's industry and unique markets well enough to understand their impact on your valuation. You could spend hours with generic industry reports, questionable internet sources, or get all the right information you need in minutes.

reasons to consider First Research

COMPREHENSIVE INDUSTRY COVERAGE

First Research provides industry profiles covering over 1,000 industry segments, including a comprehensive suite of local and national data.

MOST ACCURATE AND UP-TO-DATE

First Research industry profiles contain critical analysis, statistics and forecasts typically updated monthly, quarterly, or annually to remain current. It is supported by a team of seasoned industry researchers with deep knowledge

in banking, finance, computers, telecommunication, manufacturing, media, retail, and real estate.

THE RIGHT KIND OF INFORMATION

First Research has all the information you need in one place to help you quickly grasp how an industry operates, the competitive landscape and how your client stacks up. The report includes: complete industry snapshots, compiles regulatory requirements and outside influences, monthly economic insights by state and province, and industry performance against peers (with financial data).

FASTEST TO INTEGRATE

You get the right kind of information, so you can copy and paste directly into your valuation report—saving you time.

AFFORDABLE PRICING AND BEST VALUE

First Research is one of the most affordable industry reports—almost half the price of any major competitor (with more reports and much greater accuracy).

FirstResearch PRICING

Unlimited Subscription	\$1,099
Single Report	\$139

See page 11 for bundles that include this database!



For Personal Injury, Wrongful Death and Employment Law

"Consistently produces
professional reports
with a step-by-step
process that's fast and
EASY TO USE."

- Jeff Harwell, Principal at Harwell & Company

Professional business valuator and damages specialist with over 35 years of experience.



Damages Advocate

THE #1 BEST-SELLING Damage Calculation Software

Whether a novice damages consultant, who may miss the critical points or not have many models built yet, or the expert who is spending too much

time on reports, there is no longer a reason to perform this analysis manually.

reasons to consider Damages Advocate

GUIDES YOU THROUGH DAMAGE CALCULATIONS BEST PRACTICES

Includes *Smart Navigator* that walks you through the best practices with sequential menus to ensure you do not miss critical analysis.

THE BEST ONE-CLICK DATABASE INTEGRATION

Automatically populates your schedule and narrative from seven major damages database categories:

MOST COMPREHENSIVE DAMAGE CALCULATION WORKFLOW

Includes Comprehensive Workflow Decision Trees that cover the input, assumptions and databases for: retirement, life span, employment, dependents, household services, medical expenses, and other damages.

4 INCLUDES SEVEN DATABASES—FREE

Databases cover: life expectancy, earnings by occupation, fringe benefits, pre-trial earnings growth, life expectancy of dependents, household services, and pre-trial growth of household services.

5 SMART AND FLEXIBLE CONTENT—LIKE AN ECONOMIST-IN-A-BOX

Built-in intelligent schedules transform based on your assumptions and saves beginners from making critical mistakes, while allowing experts to finish much quicker.

Includes *Smart Logic* which looks at your assumptions and intelligently determines which fields and choices should be displayed. Plus, the output is delivered in Word and Excel, so it is easy to modify.

6 AUTOMATIC WRITTEN REPORTS

The report writer creates the narrative, work schedules, and exports to Excel, Word, and PDF. It includes a standard 13 page damages report with all the necessary schedules to defend your damages position. Plus, any changes are hot-linked and ripple through your damages report automatically.

DamagesAdvocate PRICING

Annual subscription prices.

One Module	.\$495
Two Modules	.\$795
Three Modules\$	1,095




#1 Reasonable Compensation Analysis Solution

Whereas you may have to spend 4 hours, 6 hours or

in some cases, 2 or 3 days to determine Reasonable Compensation for a given party, now this can be done in a matter of minutes with several scenarios."

- Michael Gregory, Reasonalble Compensation Expert Former IRS agent, CVA, CBA, ASA.



RCReports

Reports features an exclusive wage database with more than 12.9 million data points and a simple system to generate lightning fast Reasonable Compensation reports that are objective, accurate and backed by proprietary methodology combining IRS criteria, court rulings and geographic data.

FIVE

reasons to consider RCReports

SOLVES THE COMPENSATION COMPLEXITY PROBLEM

RCReports provides an exclusive wage database with more than 12,917,500 wage data points, (of which, more than 60% are unique to RCReports) covering virtually every possible position and geographic region, it is easy to determine a business owner's Reasonable Compensation broken down by job title, duties and percentage of time spent.

2 SAVES TIME AND MONEY

Access reports for planning, compliance or normalization within minutes through an intuitive, cloud-based platform, removing all guesswork and providing full documentation and transparency around your client's compensation.

INDEPENDENT THIRD-PARTY SOURCE

With built-in industry, legal, IRS criteria and salary data intelligence, tax advisors, valuators and forensic accountants gain access to credible and independent Reasonable Compensation calculations with guaranteed cover in the event of an IRS audit or litigation. Every report provides you with supporting resources, including: case law, IRS rulings, whitepapers, and more.

4 COMPREHENSIVE RESOURCE LIBRARY

Every Reasonable Compensation report is supported by the Resource Library, which contains tools and documents to help you get the most out of your subscription. It includes tools specific to business valuators from the IRS as well as general information about Reasonable Compensation. From customizable letters to court ruling analyses to white papers, the Resource Library is worth the price alone.

COMPREHENSIVE METHODOLOGY REPORT

RCReports offers four different reports to choose from: S Corp and C Corp, Tax Compliance, Normalizing Compensation for Valuation and Planning as well as three approaches: Cost, Market and Income. Additionally, you can present your client with a digital interview to help you gain an understanding of how they spend their time and what services they provide for their business.

RCReports PRICING

Basic (2 seats)	\$749
Premium (3 seats)	\$1,049



Industry and geographic data covering 9,000 industries by zip code, county, metro or state.

3- YEAR INDUSTRY MARKET RESEARCH TRENDS

with monthly updates. 9,000 industries—any US, or local market area.

Competitive analysis, mapped intelligence, easy to customize.



Bizminer Suite

Bizminer Suite is the gold standard for industry and geographic data. There is simply no other analysis out there that consistently reports at Bizminer's level of detail. With 9,000 lines of business in thousands of U.S. market areas included in their analysis, you will get the most specific and accurate information and metrics not available from any other source.

FOUR reasons to consider Bizminer

SAVES TIME AND MONEY

Bizminer has the most cost-effective industry and geographic data on thousands of U.S. market areas. Reports are available in both Excel and PDF formats and are delivered to you immediately.

MOST CURRENT DATA

Access over a billion data points with more sources than any other similar report. Sources include the IRS, U.S. Economic Census, Bureau of Labor, and more. Bizminer Suite subscription option includes over 5 million reports.

DETAILED FINANCIAL ANALYSIS

- → U.S. Industry Financial Profiles
- → Local Industry Financial Profiles
 BizBenchmarker is now consolidated into this product
- → Sole Proprietor Industry Financial Series

Includes expanded metrics and ratios

4 DETAILED MARKET ANALYSIS

- → Compelling industry market research trends for 9,000 lines of business
- → Retail Sales per Square Foot Report
- → Available by radius as well as U.S.-State-Metro-County-Zip

The Bizminer Suite includes all 3 Bizminer financial and industry market databases, or buy individually:

Bizminer Local Industry Financial Reports – Rock-solid industry financial ratios, balance sheet and detailed Profit and Loss statements,

State and Metro reports: 36 financial ratios. Co-brand and customize.

Bizminer U.S. Industry Financial Reports - Rock-solid industry financial ratios, balance sheet and detailed Profit and Loss statements. U.S. reports with 34 financial ratios; 3-5-year reports and up to 10 more legacy data years. Co-brand and

Bizminer Industry Market Series

- 3-year industry market research trends with monthly updates. 9,000 industries-any U.S. or local market area. Competitive analysis, mapped intelligence, easy to customize.

Bizminer PRICING

customize.



Used to Increase User Value by Over \$6 Billion

"CoreValue provides a significant opportunity for **CPA firms to**

INCREASE REVENUE...

CoreValue allows

even the most marketing-challenged CPA **to sell services**."

- Robert "Bob" J. Jirovec, CPA

30 years' professional experience, a Deloitte national partner, and extensive M&A experience gained as co-founder and president of FINRA-registered CJK Securities, Inc.



Core Value®

THE #1 BEST-SELLING Business Consulting Software System

The CoreValue Software consulting system will help you grow your existing consulting practice or develop a new consulting practice by branching out and providing additional business consulting services. It is the only operational methodology born at MIT, accepted by NACVA, and adopted by over 50% of NIST manufacturing centers.

SIX reasons to consider CoreValue

THE BEST METHODOLOGY

When starting (or standardizing) your consulting practice, it helps knowing you have the absolute BEST practices and methodology—so even your newest consultant always produces accurate recommendations.

2 BEST RESULTS

CoreValue's holistic program produces the MOST accurate assessment, has the BEST reports, identifies the MOST engagement opportunities and can show validated client ROI—it helps you pay for the entire program with a single client!

3 EASIEST TO USE

When adding technology and services to your practice, you need to make sure they are easy to use and will not disrupt your existing work.

4 BEST SUPPORT

When relying on a service to generate work product and revenues, you need to know you are getting the best support.

5 BEST MARKETING

You get industry best marketing practices and materials to help you attract, close, and service new clients—even if you are brand new to the field. It is like a consulting practice-in-a-box.

PRICE PERFORMANCE LEADER

CoreValue has the industry's lowest cost per advisor and the assessment dashboard, reporting and consulting tools are the best value in the industry. You can recover your entire expense from a single client.

Core Value Growth Consultant **PRICING**

Single-User............\$399 per month *Billed annually plus one-time* \$1,000 *onboarding fee*

Core Value® Growth Consultant PRICING NACVA MEMBER

Single-User \$299 per month Billed annually plus one-time \$1,000 onboarding fee



Patented Technology born at MIT

WHAT'S NEW

Reports PAGE 14

Reasonable Compensation Simplified

RCReports features an exclusive wage database with more than 12.9 million data points and a simple system to generate lightning fast Reasonable Compensation reports that are objective, accurate and backed by proprietary methodology combining IRS criteria, court rulings and geographic data.



PAGE 15

Bizminer Suite is the gold standard for industry and geographic data. There is simply no other analysis out there that consistently reports at Bizminer's level of detail. With 6,500 lines of business in thousands of U.S. market areas included in their analysis, you will get the most specific and accurate information and metrics not available from any other source.

ValuSource M&A Comps

ValuSource M&A Comps provides over 6,000 comparable sales transactions for private mid-market companies from 2009 to present day. Data is collected from public SEC filings when public companies acquire a private company.

Need Help?

Visit our new support website https://support.valusource.com/

- Sample Reports
- Videos
- FAQs